

BX88352

Adjustable Drop Receiver Installation Instructions



Adjustable Drop Receiver BX88352

2-1/2" Shank, 2-1/2" Receiver, 8" Drop/Rise, 15K Rated

Note: For flat towing use only.

BX88352 Adjustable Drop Receiver Installation Instructions

Note: For Flat Towing Use Only.

- 1. Slide the adjustable drop receiver into the vehicle hitch receiver, insert 5/8" pin through receiver, and insert clip into pin.
- 2. Measure the tab height of the vehicle. Install the adjustable receiver onto the receiver shank, using the 5/8" x 3-11/16" pins with 3/16" x 1-1/4" lynch pins. Measure the height of the adjustable receiver. The receiver height needs to be the same or 3" above or below the height of the vehicle attachment tabs, adjust as necessary.

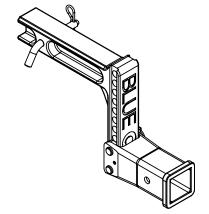
Note: Moving up or down one hole on the receiver allows for 1" of adjustment.

Note: When properly installed the lynch pin ring will snap back onto itself, and the chamfered side will be facing outwards.

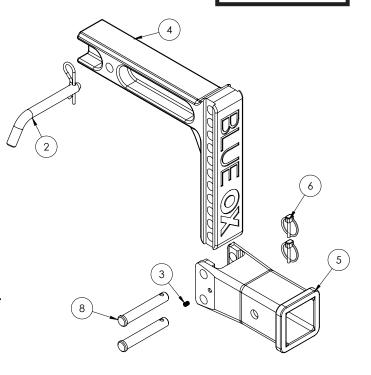
- 3. Insert set screw to eliminate any excess play.
- Insert the tow bar into the receiver and set-up per the manufacturer's instructions.
 Note: The towing weight should not exceed

Note: The	towing weight shoul	d not exceed
the hitch v	veight rating.	
Item No.	Part No.	Descrip

<u>Item No.</u>	Part No.	Description	Qty.
1	63-4937(not shown)	Bolt Bag	1
2	200-1701	5/8" x 4" Eff. Pin with Clip	1
3	201-1142	1/4"-20 x 3/8" Set Screw, SS	1
4	210-0210	2-1/2" Adjustable Drop Receiver	1
5	210-0211	2-1/2"Adjustable Drop Receiver Mount	1
6	299-0829	3/16" x 1-1/4" Lynch Pin	2
		1/8" Drive x 3-3/4" Long Hex Key	
	*	5/8" Dia. x 3-1/2" Eff. Pin, ZP	





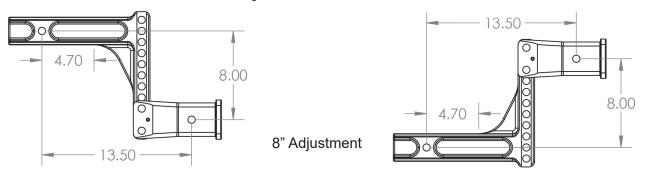


BX88352 Adjustable Drop Receiver Installation Instructions

RECEIVER HEIGHTS

** Moving the Adjustable Receiver UP or DOWN one hole allows for 1 inch in height adjustment. **

Drop/Rise Position



Accessories

BX88417 Kit, 2" Receiver, Adjustable Drop Receiver, Add-On BX88418 Kit, 2-1/2" Receiver, Adjustable Drop Receiver, Add-On

500 lb. Weight Rated when used as an add-on receiver with accessories such as a bike rack, etc.

CUSTOMER SERVICE COMMITMENT

Blue Ox® is committed to providing you with exceptional customer care throughout your lifetime with our products. Our team is here to assist you with any questions you may have regarding the performance of your product. Simply call (402) 385-3051 and you can speak with our customer care team.

Additionally, please visit our website to see which rallies our Destination America team will be attending. For a nominal fee, our service technician will service your towing system to ensure it's in proper working condition. Also, as a commitment to our customers, should you visit our factory, you can stay at our full service Blue Ox® campground at no charge along with enjoying a factory tour.

Again, thank you for being our customer and for the confidence you have shown in the performance of our products. It is because of customers like you we enjoy the success we have today.

© 2016 Blue Ox One Mill Road, Industrial Park Pender, Nebraska 68047 Phone: (402) 385-3051 Fax: (402) 385-3360 www.blueox.com