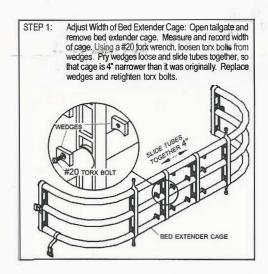
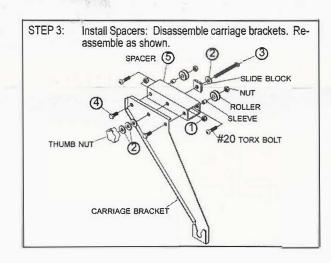
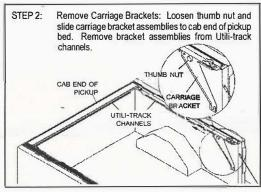
TONNO PRO

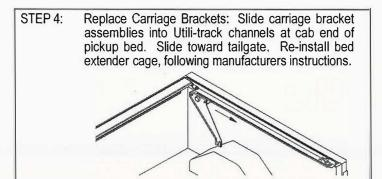
#LR-4092

Nissan Frontier Bed Extender System





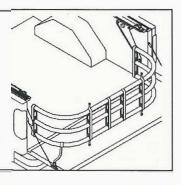




Contents

- 1. Lock Nut, 5/16"
- Flat Washer, 5/16"
- 3. Cap Screw, Metric, M8 x 1.25 x 90mm
- 4. Cap Screw, 5/16" x 3/4"
- Tube Spacer

STEP 5: Final Adjustments:
Rotate bed extender
cage to rest on
tailgate. Adjust length
of safety strap and
re-fasten to tailgate.
Make sure all bolts
are tightened, and bed
extender operates
correctly.



888-477-3729 www.Tonnopro.com